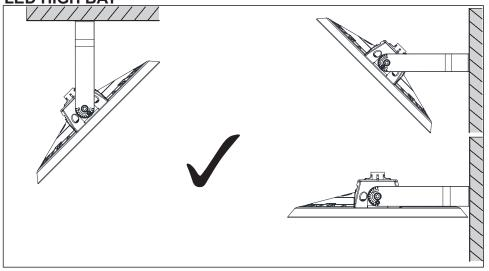
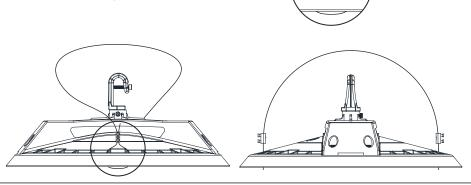
LED HIGH BAY



For all of the above installation, it is recommended that all models with safety rope.







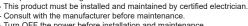












- Turn OFF the power before installation and maintenance.
- Make sure the products are securely installed.
- The housing might become hot after operation.

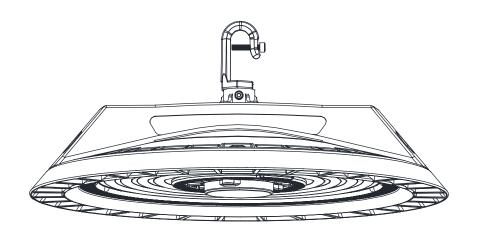
Read through this manual before installation.

· Handle the product with care. The product must be grounded.

- Primary use: high-bay luminaires for commercial and industrial buildings.
- Make sure the construction is strong enough to support the products.
- The product will automatically shut down once the temperature goes too high; and will automaticallyturn on once it cools down.
- The external flexible cable or cord of this luminaire cannot be replaced; if the cord is damaged, the luminaire shall be destroyed.

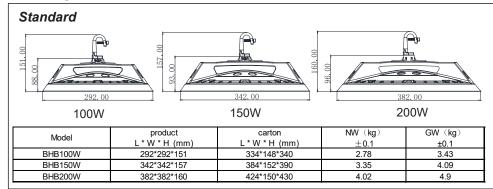
LED HIGH BAY

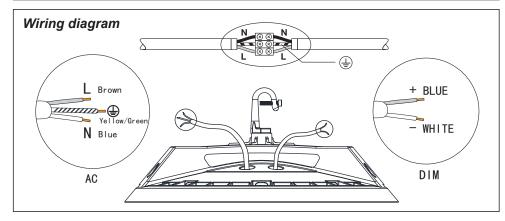
Installation Manual

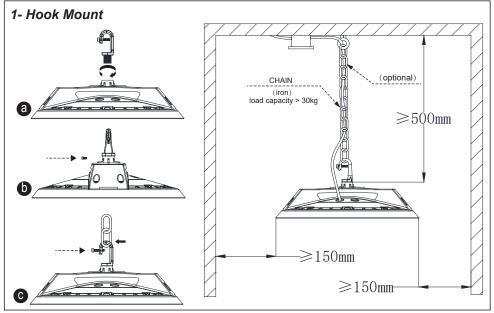


4

LED HIGH BAY







LED HIGH BAY

